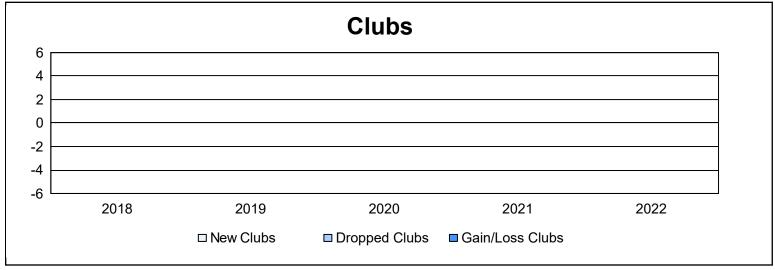
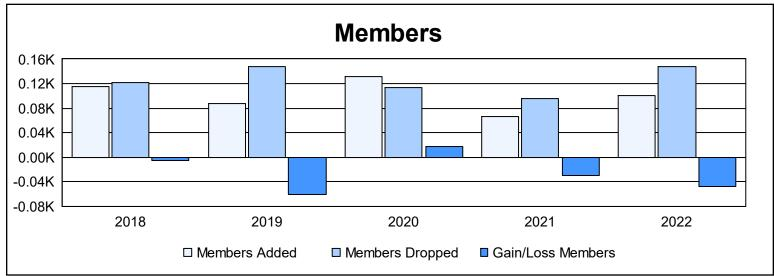
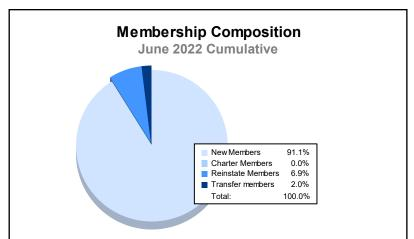
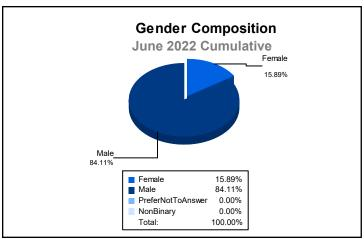
District 110BZ As of June 2022 Cumulative

| Year | New Clubs | Dropped Clubs | Gain/ Loss Clubs | New Members | Charter Members | Reinstate Members | Transfer Members | Total Member Added | Total Members Dropped | Gain/ Loss Members |
|-----------|--------------|------------------|------------------------|----------------|--------------------|----------------------|---------------------|--------------------------|-----------------------------|--------------------------|
| 2017-2018 | 0 | 0 | 0 | 110 | 0 | 1 | 4 | 115 | 121 | -6 |
| 2018-2019 | 0 | 0 | 0 | 80 | 0 | 2 | 5 | 87 | 148 | -61 |
| 2019-2020 | 0 | 0 | 0 | 125 | 0 | 1 | 5 | 131 | 114 | 17 |
| 2020-2021 | 0 | 0 | 0 | 55 | 0 | 5 | 6 | 66 | 96 | -30 |
| 2021-2022 | 0 | 0 | 0 | 92 | 0 | 7 | 2 | 101 | 148 | -47 |
| Average | 0 | 0 | 0 | 92 | 0 | 3 | 4 | 100 | 125 | -25 |









MBR0065 Page 2 of 2 2/9/2023 3:03:01PM